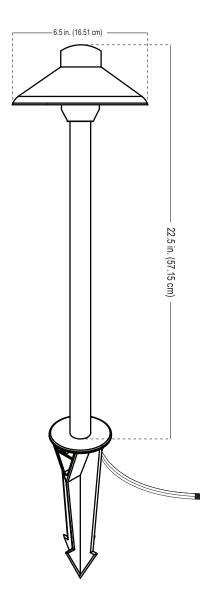
ALLIX NCE Specification Sheet Model: PAL105

Fixture Height: 22.5 in. (57.15 cm) Hat Width: 6.5 in. (16.51 cm)



Specifications and Features:

Project: Type:

Hat: Brass area light hat, aged brass finish

Lens: Polycarbonate frosted lens with gaskets

Stem: Brass area light stem, aged brass finish

Collar: Aged brass finish

Socket: Spring loaded ceramic bi-pin socket with dual contact

Wire: 36 inch wire lead, 16 awg (UL listed), brown, Pre-connected to the fixture, Pre-stripped for easy wire connection

Stake: Plastic ground stake, attached to the fixture (8.5 in; 21.6 cm length)

Warranty: Lifetime warranty on fixture housing.

Certification: Complies with the requirements of UL-1838 and CAN/CSA-C22.2 No. 250.7. Identified with the ETL and cETL Listed Mark.



Lamp Options

Model #	Base Type	Wattage	Lumen Output
LBIPIN-LED-200Im	BIPIN/G4	2.5w	200lm
LBIPIN-LED-250Im	BIPIN/G4	3w	250lm

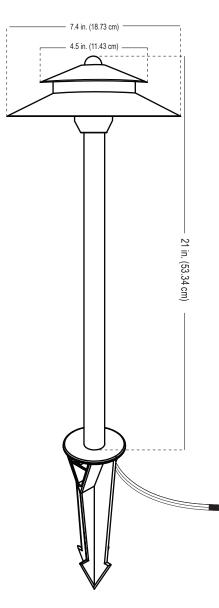
LED Ordering Guide: Model-LED

Example: PAL105-LED

Notes:

ALLIX NCE Specification Sheet Model: PAL705

Fixture Height: 21 in. (53.34 cm) Hat Width: 7.4 in. (18.73 cm)



Specifications and Features:

Project: Type:

Hat: Two-tier Brass area light hat, aged brass finish *Lens:* Polycarbonate frosted lens with gaskets

Stem: Brass area light stem, aged brass finish

Collar: Aged brass finish

Socket: Spring loaded ceramic bi-pin socket with dual contact

Wire: 36 inch wire lead, 16 awg (UL listed), brown, Pre-connected to the fixture, Pre-stripped for easy wire connection

Stake: Plastic ground stake, attached to the fixture (8.5 in; 21.6 cm length)

Warranty: Lifetime warranty on fixture housing.

Lamp Options

Model #	Base Type	Wattage	Lumen Output
LBIPIN-LED-200lm	BIPIN/G4	2.5w	200lm
LBIPIN-LED-250Im	BIPIN/G4	3w	250lm

LED Ordering Guide: Model-LED

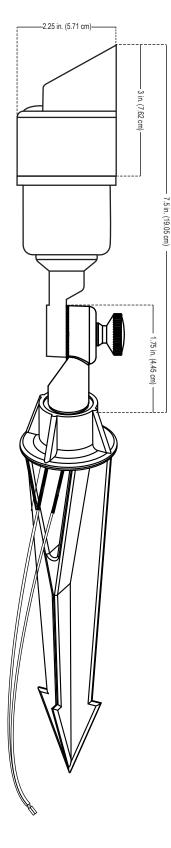
Example: PAL705-LED

Notes:

ALLIXNCE Specification Sheet

Model: BL115 (MR16 Bullet Light)

Fixture Length: 7.5 in. (19.05 cm) Base Height: 1.75 in. (4.4 cm) Width: 2.25 in. (5.71 cm) Shroud Height: 3 in. (7.62 cm)



Project:

Type:

Specifications and Features:

Body: Solid brass with an aged brass finish

Knuckle: Solid brass with dial adjustment for easy adjustments

Shroud: Brass with a clear glass convex lens and double o-ring gasket

Socket: Spring loaded ceramic bi-pin socket with dual contact and lamp clips

Wire: 18" lead, 16 awg (UL listed), brown, pre-connected to the fixture and pre-stripped for easy wire connection.

Stake: Plastic ground stake, attached to the fixture (8.5 in; 21.6 cm length)

Warranty: Lifetime warranty on fixture housing

Certification: Complies with the requirements of UL-1838 and CAN/CSA-C22.2 No. 250.7. Identified with the ETL and cETL Listed Mark.



Intertek

Lamp Options

· F · F · · ·				
Model #	Base Type	Angle	Wattage	Lumen Output
LMR16-LED-4W-NS	MR16	15°	4w	250lm
LMR16-LED-4W-F	MR16	45°	4w	250lm
LMR16-LED-4W-WF	MR16	60°	4w	250lm
LMR16-LED-5W-NS	MR16	15°	5w	310lm
LMR16-LED-5W-F	MR16	45°	5w	310lm
LMR16-LED-5W-WF	MR16	60°	5w	310lm
LMR16-LED-6W-F	MR16	45°	6w	400lm
LMR16-35-36 (Halogen)	MR16	45°	35w	310lm

LED Ordering Guide: Model-Lamp Wattage-Lamp Angle Example: BL105-LED-5W-F

Accessories Available:

Mounting Accessories:	MR16 Accessories:	
RISER6 - 6" brass riser, aged brass finish	Linear Lens	
RISER12 - 12" brass riser, aged brass finish	Frosted Lens	
RISER18 - 18" brass riser, aged brass finish	Spread Lens	
RISERADJ - Adjustable plastic riser, aged brass cap	Blue Lens	
RMB - Round Mounting Base	Hex Louver	
GUTTERMOUNT		

Notes: